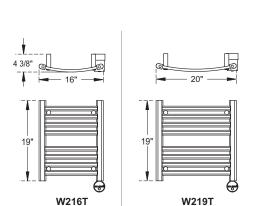
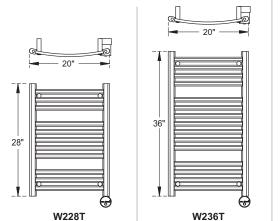
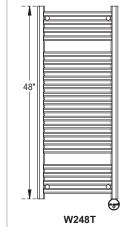
# Broadway Collection® Towel Warmers







# **Design Features:**

- Quality, design and performance you expect from a Mr. Steam product
- Prices that fit even the tightest budget
- Sleek Curved lines maximize surface heating area
- Simple elegance complements any bathroom
- All models need to be hard wired to 120V
- cULus listed

# **Standard Accessories provided with all Towel Warmers:**

- Digital Timer: In wall, 24-hour electronic timer for pre-start and automatic shut-off of the towel warmer at programmed times.
- Designer Finish Cover Plate: with matching finish cover plate.

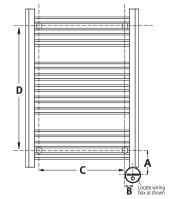
## **Optional Accessories Available:**

- Robe Hook: Ideal for hanging and gently warming a robe
- Aroma Oils: Earth friendly, organic essential oils contain an alcohol-free coconut emulsifier. AromaTherapy greatly enhances the bathing experience.

#### **MOUNTING DIMENSIONS** (inches)

MODEL	Α	В	С	D	Weight (lbs)	Watts
W216C	4 <sup>5</sup> ⁄16	13//8	11	13 <sup>3</sup> / <sub>8</sub>	15	100
W219C	4 <sup>5</sup> ⁄16	13//8	15	13 <sup>3</sup> /8	17	200
W228C	4 <sup>5</sup> ⁄16	13//8	15	215//8	20	400
W236C	4 <sup>5</sup> ⁄16	13//8	15	29 <sup>1</sup> /2	24	400
W248C	4 <sup>5</sup> /16	13//8	15	41 <sup>3</sup> /8	30	400

**NOTE:** Towel warmers have slight dimensional variations and must be measured prior to installation.



#### FOR ILLUSTRATIVE PURPOSES ONLY. IMPORTANT NOTE: FOR SAFE AND TROUBLE FREE INSTALLATION

visit mrsteam.com before installation to download the Installation, Operation and Maintenance Manual or refer to the manual provided with the unit.

MODEL	FINISH	PROJECT INFORMATION	
□ W216T	☐ Polished Chrome	Location:	Contractor:
□ W219T	□ White	Architect:	Submitted By:
☐ W228T	_ Oil Rubbed biolize	Artificet.	Submitted by:
☐ W236T		Engineer:	Date:
☐ W248T			
Notes:			

# Digital Timer & Designer Finish Cover Plate

Standard with all Towel Warmers

In-wall, 24-hour electronic timer for pre-start and automatic shut-off of the towel warmer at programmed times. White cover plate standard. Designer finishes available.

**Note**: Fits into a standard 4" x 2" junction box.





## FOR ILLUSTRATIVE PURPOSES ONLY. IMPORTANT NOTE: FOR SAFE AND TROUBLE FREE INSTALLATION

visit mrsteam.com before installation to download the Installation, Operation and Maintenance Manual or refer to the manual provided with the unit.

MODEL	FINISH	PROJECT INFORMATION
☐ 103588DIG	☐ WH-White	Location:
☐ 103872D-PC	☐ Polished Chrome	Architect:
☐ 103872D-	ORB-Oil Rubbed Bronze	Engineer:
	SSP-Stainless Steel Polished	Contractor:
	SBP-Stainless Steel Brushed	Submitted By:
	☐ PN-Polished Nickel	•
	☐ BN-Brushed Nickel	Date:
Notes:		